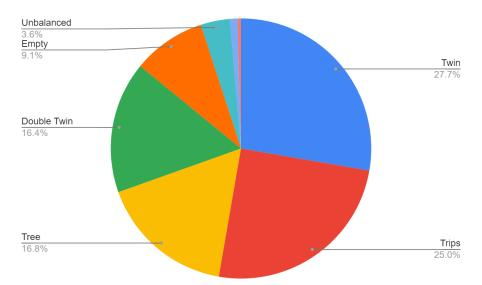
Colton Dowell - UT Martin Study Location in a Given Formation

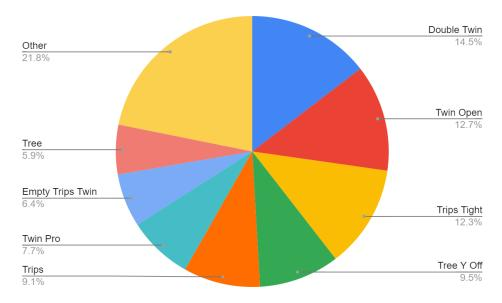
This study was completed in preparation for the spring 2021 season, based on a four game sample from the 2019 season. UT Martin's games against Tennessee Tech, Eastern Illinois, Austin Peay, and Tennessee State were used for this study.

The first two graphs show general information about the formations used by their offense and the four other pages show where Dowell can be expected to line up on a play out of a given formation.

Base Formations

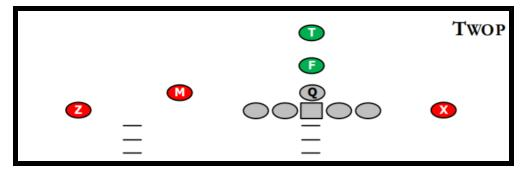


Top Formations

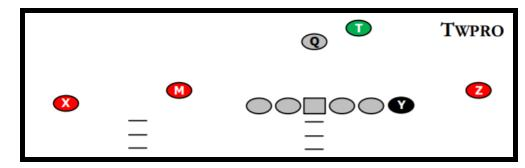


Twin Formations

2 targets, 2 catches



- Run 82.1%
- Pass 17.9%
- Z 71.4%
 - Run 75%
 - Pass 25%
- Off the field 25%
 - Run 100%
- M 3.6%
 - Pass 100%



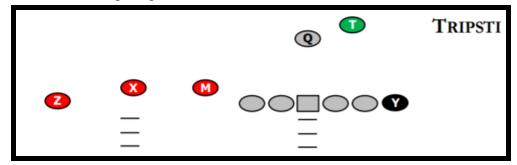
- Run 82.1%
- Pass 17.9%
- X 41.2%
 - Pass 100%
- Off the field 29.4%
 - Run 60%
 - Pass 40%
- Z 17.6%
 - Run 66.7%
 - Pass 33.3%
- Y 11.8%
 - Run 50%
 - Pass 50%

Trips Formations

8 targets, 6 catches

2 targets, 2 catches out of Trips

6 targets, 4 catches out of Trips Tight



- Pass 77.8%
- Run 22.2%
- X 85.2%
 - Pass 78.3%
 - Run 21.7%
- Y 7.4%

٠

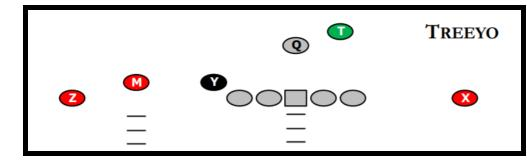
- Pass 100%
- Off the field 7.4%
 - Pass 100%

			0	TRIPS
2	M 	Ø		•

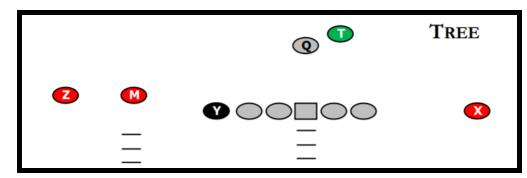
- Pass 85%
- Run 15%
- Z 90%
 - Pass 83.3%
 - Run 16.7%
- X 5%
 - Pass 100%
- Off the field 5%
 - Pass 100%

Tree Formations

2 targets, 0 catches



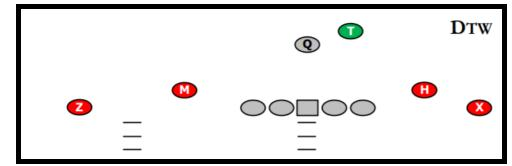
- Run 71.4%
- Pass 28.6%
- Z 85.7%
 - Run 72.2%
 - Pass 27.8%
- Off the field 9.5%
 - Run 100%
- X 4.8%
 - Pass 100%



- Run 69.2%
- Pass 30.8%
- Z 92.3%
 - Run 75%
 - Pass 25%
- Off the field 7.7%
 - Pass 100%

Double Twin Formations

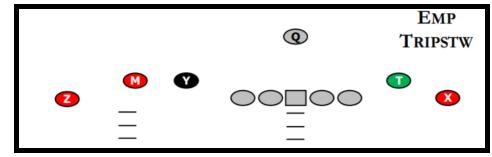
4 targets, 1 catch



- Pass 81.25%
- Run 18.75%
- Z 46.9%
 - Pass 80%
 - Run 20%
- X 25%
 - Pass 100%
- Off the field 15.6%
 - Run 60%
 - Pass 40%
- M 12.5%
 - Pass 75%
 - Run 25%

Empty Formations

2 targets, 2 catches out of Empty Trips Twin



- Y 71.4%
- Off the field 21.4%
- M 7.1%